Making Your LMS

Work For You

Course Design in Blackboard and Canvas



Presented by: Katrina Dash

2023



What sets a good online course apart?

A well-optimized Learning Management System (LMS) that aligns with the needs and expectations of students.

The LMS should provide a positive interaction experience that improves student learning.

Personalize and curate a learning journey. Is your LMS like an airport where you hop to other destinations? Or is it an all-inclusive cruise ship that you never have to leave?

Which LMS is best?

Surprise: It Doesn't Really Matter!

All major LMS platforms have the necessary features to create a practical and stimulating learning experience.

Current LMS: Blackboard

 Advanced content editor and appearance customization, built-in conferencing tool (Collaborate), proprietary plagiarism detection (SafeAssign)

LMS after ODU merger: Canvas

 Simplified user interface, easy assignment annotation, audio and video feedback options, advanced learning analytics to predict student engagement



Improve Your LMS



Top 4 Strategies

01 Identify your prime real estate

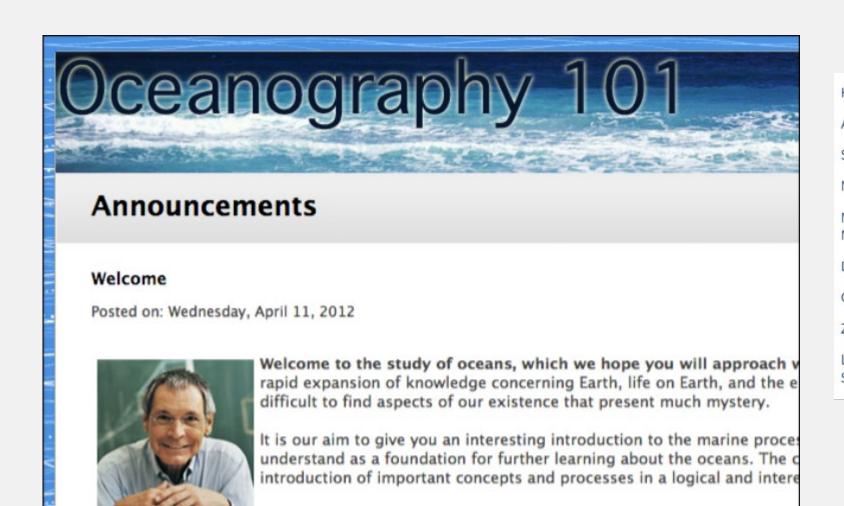
02 Mix up your feedback

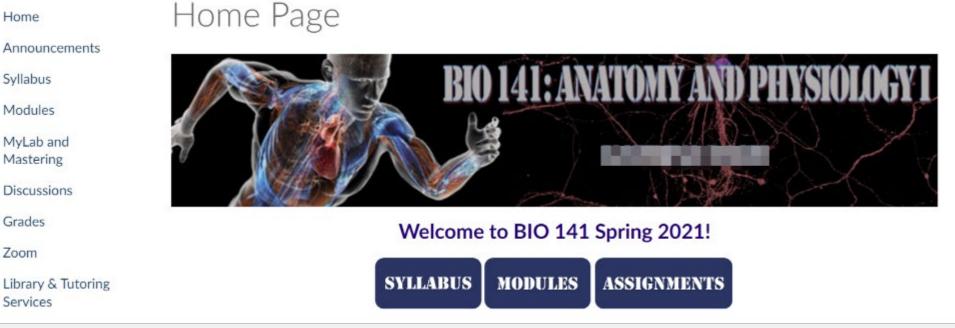
Use the LMS to keep in touch with students

04 Preview everything

Strategy 1: Identify Your Prime Real Estate

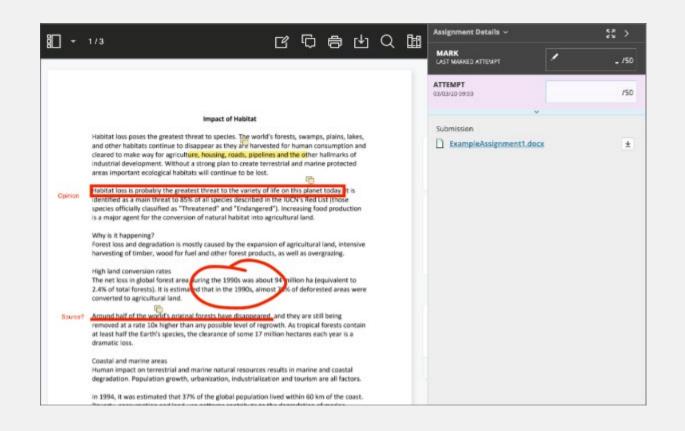
- Prime real estate: the parts of your LMS that are the most visible to students
 - Often at the top of the page or in places where students look frequently
 - Examples: course landing page, class banner image, top of assignments page, titles of assignments
- Make these areas work for you
 - Include important information, update often, highlight course changes, show students you are engaged

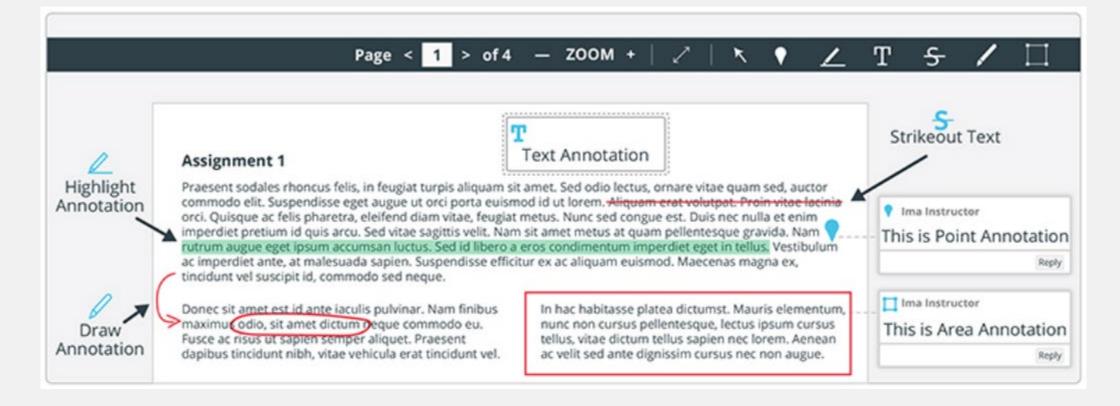




Strategy 2: Mix Up Your Feedback

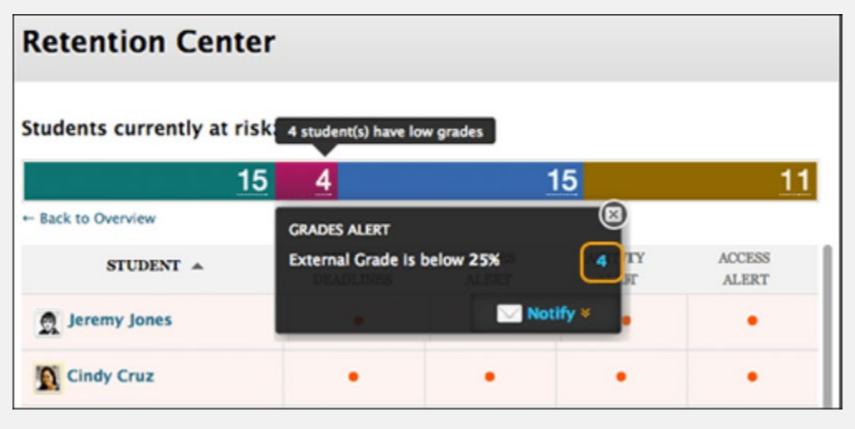
- Leave feedback through a voice comment
 - Your voice makes it personal and exudes personality and emotion in a way typed text cannot
 - Bonus: Talking is faster than typing
- Improve your assignment annotations
 - Use the voice-to-text on your mobile device to speed up your feedback
 - Include videos, drawings, links, or other multimedia in your annotations
 - Use peer review assignments to help students see their own work differently

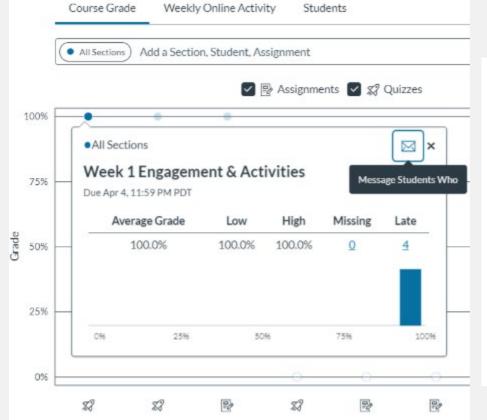




Strategy 3: Connect with Students

- Use the LMS to help students stay on track
 - Announcements at the beginning of the week alert students to upcoming due dates
 - Use LMS tools (like Blackboard Retention Center) to reach out to struggling students
 - Hyperlink the course schedule or weekly announcements for easy navigation
- Use badges to increase motivation
 - Badges increase engagement and recognize students for meeting learning outcomes

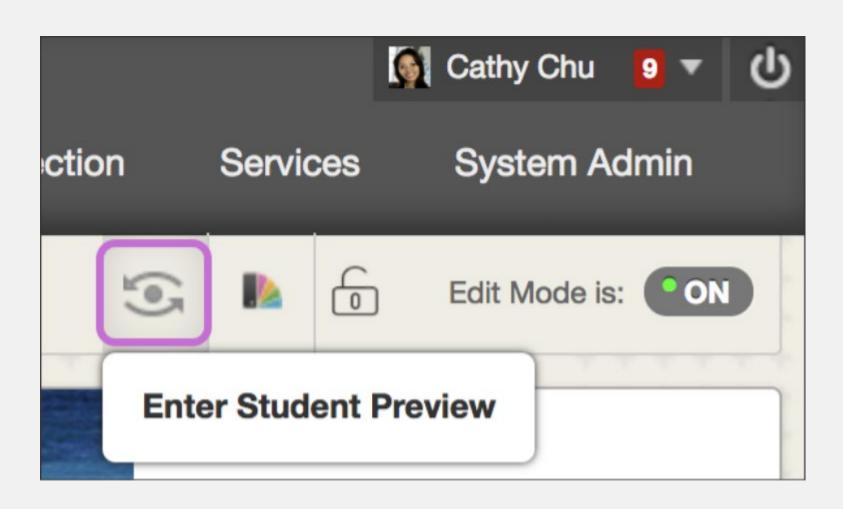


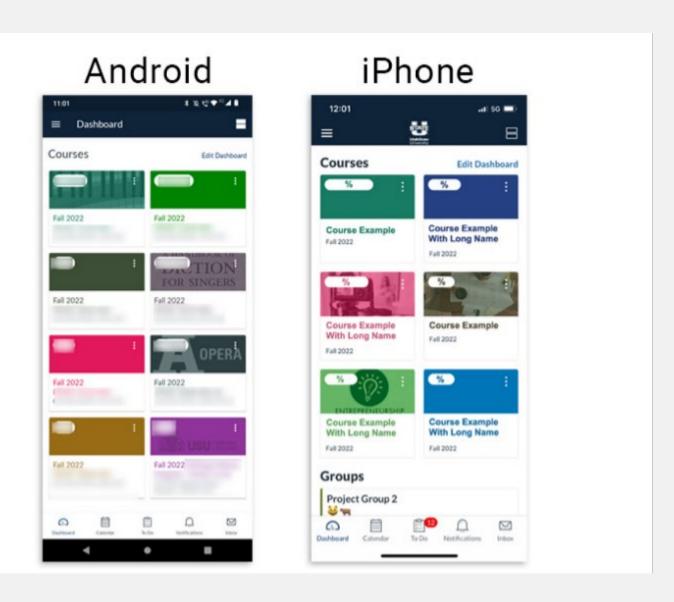




Strategy 4: Preview Everything

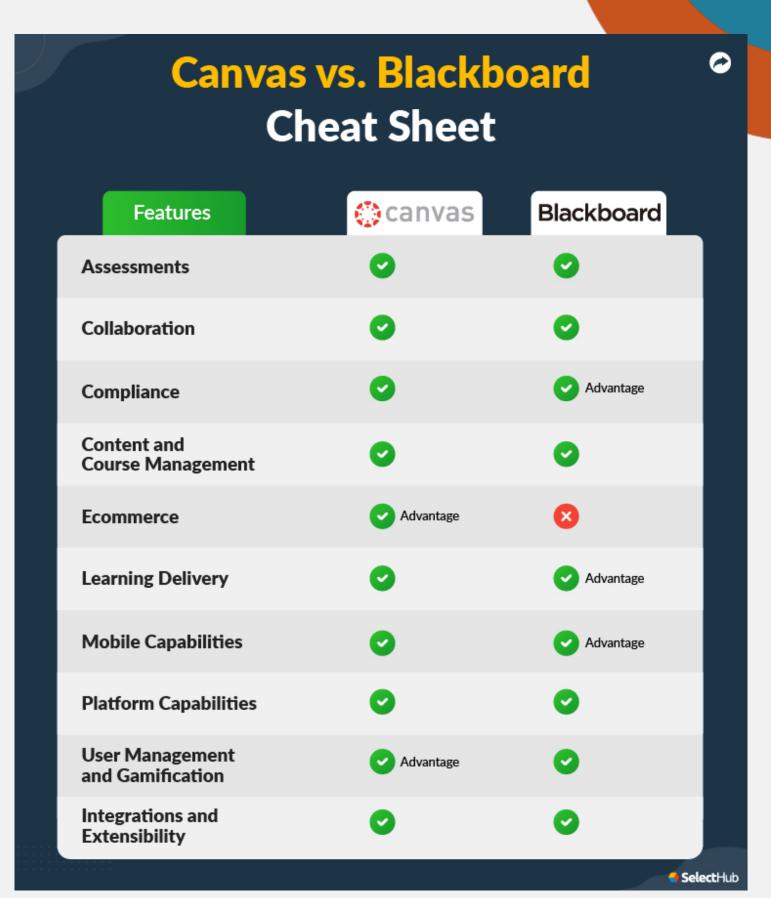
- Check appearance, course settings, content settings, and assignment availability using Student Preview or Test Student options
 - Screen record the steps students need to follow for complicated content or assignments
 - Even if you think your settings are perfect ALWAYS verify in student preview
- Assume the average student has no experience in an LMS and plan accordingly
 - Consider both desktop and mobile views



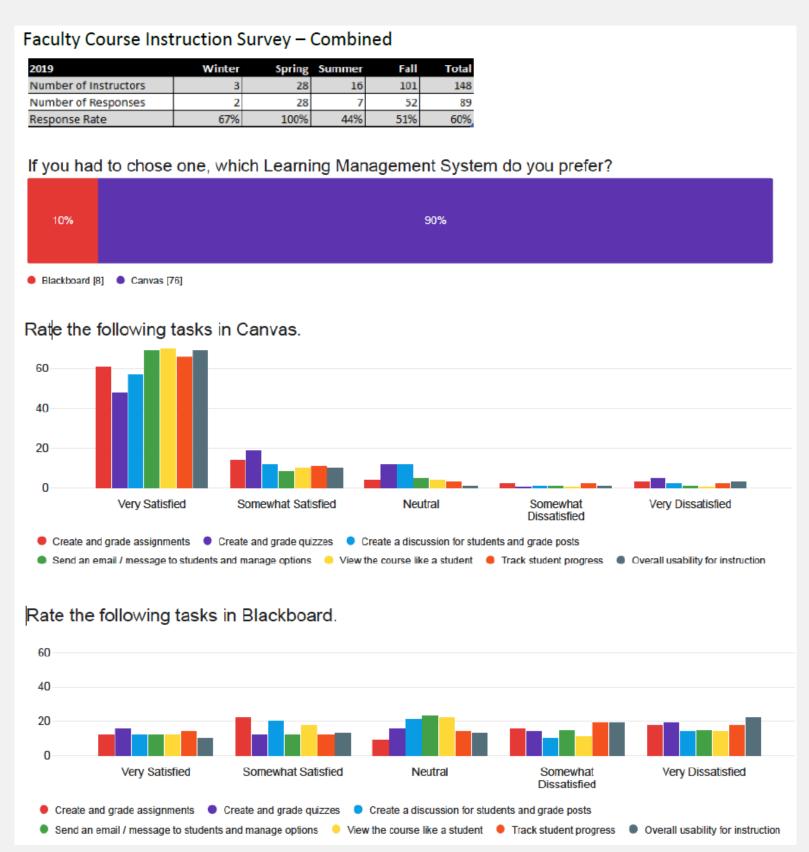


Blackboard vs Canvas: Everything You Need to Know

	Blackboard	canvas
Back when it launched	Harry Potter was first published	Arab Spring started
The best selling album of that year was	Spice by Spice Girls	21 by Adele
Optimized for	Internet Explorer for Windows MT	Oil paint
Just as internet- compatible as	A Polaroid camera	A wireless router
Server maintenance	Only on nights before due dates	Most likely only on nights before due dates
Will people complain about it?	Yes	Yes

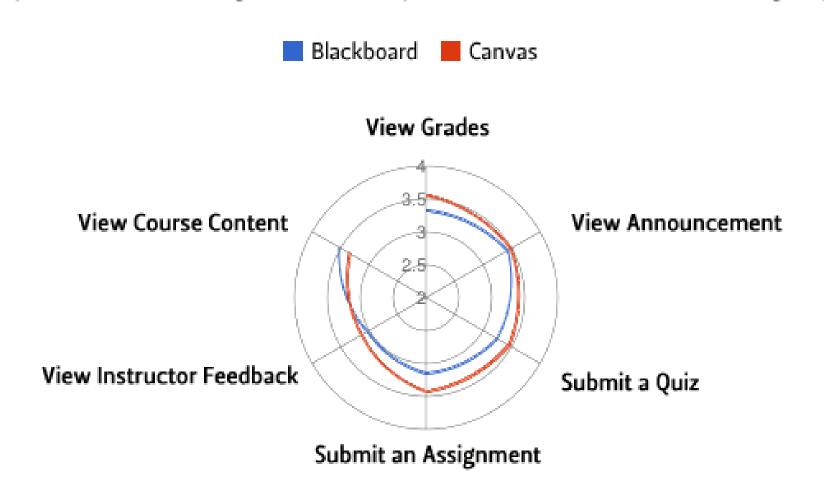


Blackboard vs Canvas: Faculty and Student Satisfaction



Canvas outperformed Blackboard in Student Testing


Canvas outperformed Blackboard on five of the six measures rated by students as being the most important for their online learning experience

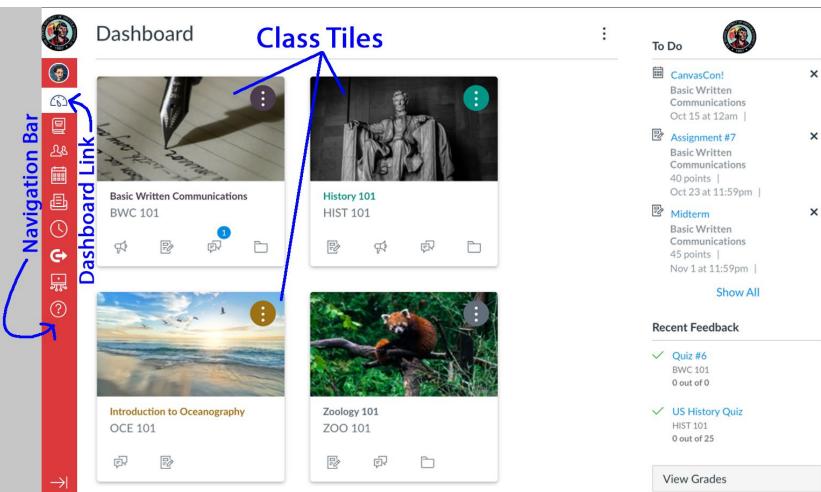


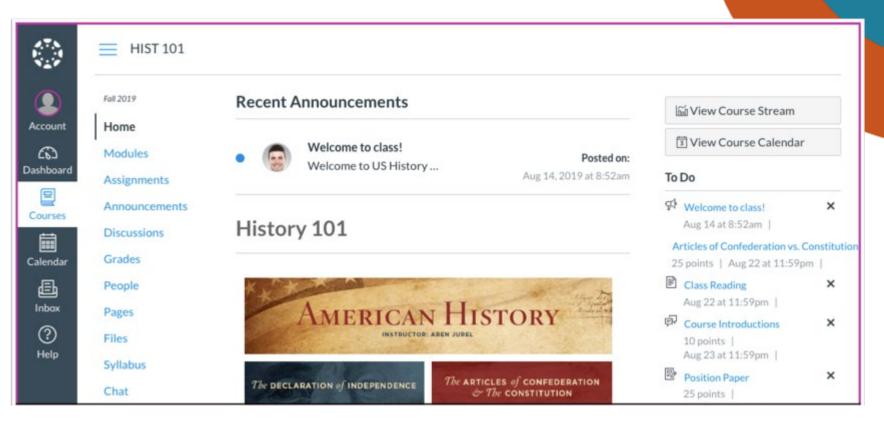
Source: Oregon State University

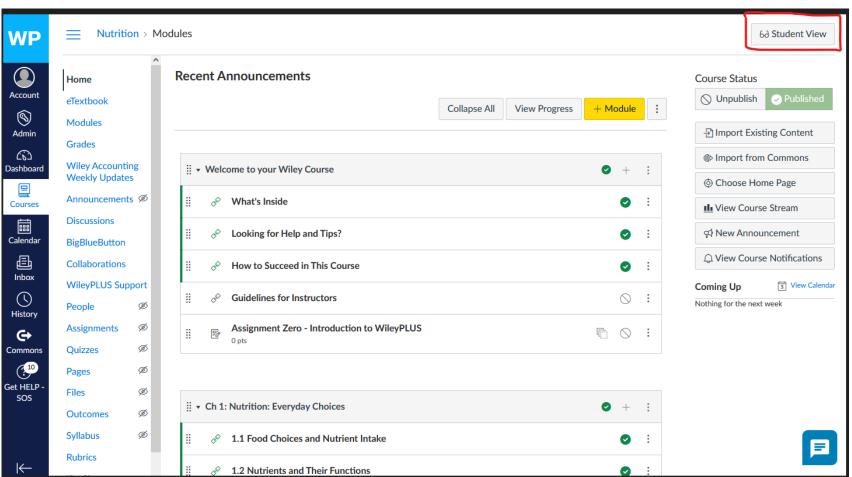
Source: California State University Bakersfield

Canvas Dashboard and Course Views









Thank You for Learning with Us!

If you have any questions or are looking for further guidance, please don't hesitate to contact us. And look for detailed Canvas trainings coming soon!





Our Team

Brielle Ashley
Katrina Dash
Jennifer Panton
Kathy Gabana

Contact Us

EVMSOnline@evms.edu 757.446.5051

www.evms.edu/education/online